



A case study

Katrin Hansen, Saab AB


This document and the information contained herein is the property of Saab AB and must not be used, disclosed or altered without Saab AB prior written consent.



(()) SAAB

CONTENT

- The Product, Gripen C/D
- Why convert from 2.0 to 4.0.1?
- Analysis phase
- Preparation phase
- Conversion phase
- Implementation phase
- Challenges
- Lessons learned

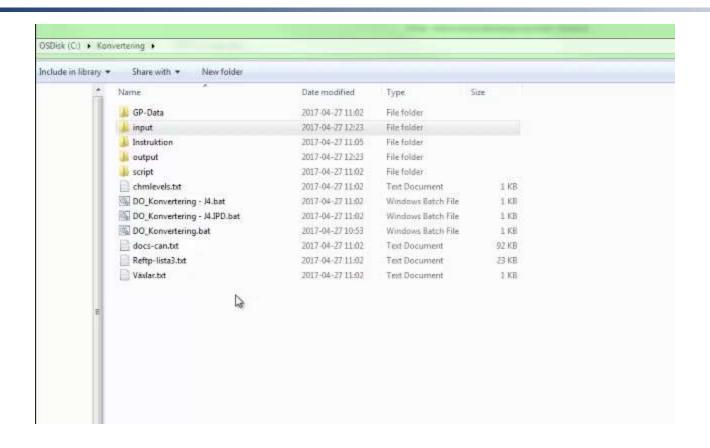




GRIPEN C/D



CONVERTING IS EASY...

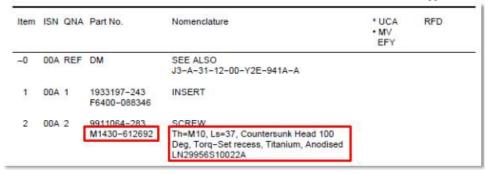


...but the rest is hard work!

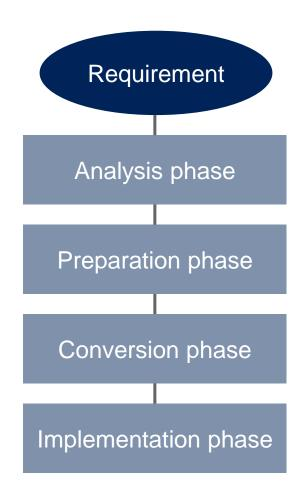


WHY CONVERT FROM 2.0 TO 4.0.1?

- Requirement from customer to improve IPD
 - Add more data for items with element <genericPartData>

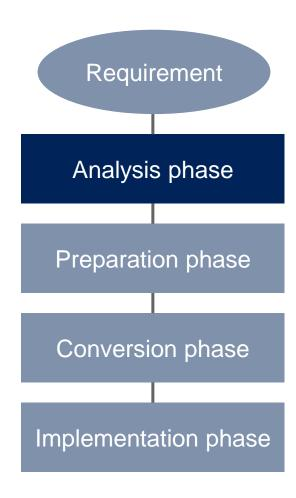


- Mid-life upgrade due to other benefits like:
 - XML
 - IETP
 - TIR
 - BREX
- To meet the new requirements Saab started analyzing issue 2.3.1, 3.0 and 4.0.1



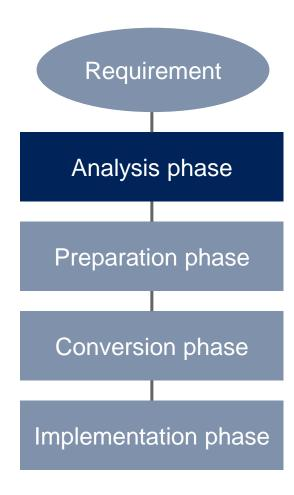
ANALYSIS PHASE

- Analysis was made through conversion tests
 - IPD, procedural, descriptive, crew, schedule
- Analysis from issue 2.3.1:
 - Structural changes, for example
 - Element <closeup> replaced by the element <closereqs> (<closeRqmts> in issues 4.0.1)
 - Element <figure>, <foldout> and
 - TIR
- Analysis from issue 3.0:
 - New applicability concept



ANALYSIS PHASE

- Analysis from issue 4.0.1:
 - Changes to all element and attribute names
 - Some elements were changed to attributes and vice versa
 - Attributes Level and Rfc were removed
 - Previous allowed project specific information codes
 - 091 Standard practices
 - 133 Special remarks and limitations



ANALYSIS PHASE - <CLOSEUP>

- <closeRqmts> has a defined structure compared to <closeup>
- Difficult to find a consistent converting rule

Issue 2.0

```
Closeup><step1>
户
       <title>Required conditions after job completion</title>
白<tgroup cols="2"><colspec colname="col1" colwidth="130mm">
 H<colspec colname="col2" colwidth="50mm"><thead>
file="1" | file="
   </entry><entry><para>Data module</para></entry></row>
      </thead>
       <row><entry><para></para></entry><entry><para></para></entry></row>
 \(\bar{\text{\text{\text{\text{\text{\text{\text{\text{\text{\text{\text{\text{\text{\text{\text{\text{\text{\text{\text{\text{\text{\text{\text{\text{\text{\text{\text{\text{\text{\text{\text{\text{\text{\text{\text{\text{\text{\text{\text{\text{\text{\text{\text{\text{\text{\text{\text{\text{\text{\text{\text{\text{\text{\text{\text{\text{\text{\text{\text{\text{\text{\text{\text{\text{\text{\text{\text{\text{\text{\text{\text{\text{\text{\text{\text{\text{\text{\text{\text{\text{\text{\text{\text{\text{\text{\text{\text{\text{\text{\text{\text{\text{\text{\text{\text{\text{\text{\text{\text{\text{\text{\text{\text{\text{\text{\text{\text{\text{\text{\text{\text{\text{\text{\text{\text{\text{\text{\text{\text{\text{\text{\text{\text{\text{\text{\text{\text{\text{\text{\text{\text{\text{\text{\text{\text{\text{\text{\text{\text{\text{\text{\text{\text{\text{\text{\text{\text{\text{\text{\text{\text{\text{\text{\text{\text{\text{\text{\text{\text{\text{\text{\text{\text{\text{\text{\text{\text{\text{\text{\text{\text{\text{\text{\text{\text{\text{\text{\text{\text{\text{\text{\text{\text{\text{\text{\text{\text{\text{\text{\text{\text{\text{\text{\text{\text{\text{\text{\text{\text{\text{\text{\text{\text{\text{\text{\text{\text{\text{\text{\text{\text{\text{\text{\text{\text{\text{\text{\text{\text{\text{\text{\text{\text{\text{\text{\text{\text{\text{\text{\text{\text{\text{\text{\text{\text{\text{\text{\text{\text{\text{\text{\text{\text{\text{\text{\text{\text{\text{\text{\text{\text{\text{\text{\text{\text{\text{\text{\text{\text{\text{\text{\text{\text{\text{\text{\text{\text{\text{\text{\text{\text{\text{\text{\text{\text{\text{\text{\text{\text{\text{\text{\text{\text{\text{\text{\te}\tint{\text{\text{\text{\text{\text{\text{\text{\text{\text{\text{\text{\text{\text{\text{\text{\text{\text{\text{\text{\text{\text{\text{\text{\text{\text{\text{\text{\texi}\text{\text{\text{\text{\texi}\text{\text{\text{\texi{\texi}\text{\text{\texit{\tex{\text{\text{\text{\text{\texi}\text{\texi}\text{\text{\texit{\
<chapnum>01</chapnum><section>4</section><subsect>0</subsect>
      <subject>00</subject><discode>00</discode><discodev>A</discodev>
   <incode>150</incode><incodev>A</incodev><itemloc>A</itemloc></avee>
 \(\sigma\) < \(\text{techname}\) \(\text{Requirements after maintenance} \) / \(\text{techname}\) </pre>
   <infoname>Post-operation</infoname></dmtitle></refdm></para>
   </entry></row></tgroup>
   -</step1>
   </closeup
```

Issue 4.0.1

```
☐
<closeRomts>

<regCondDm>
 <reqCond>Requirements after maintenance, completed</reqCond>
<dmCode assyCode="00" disassyCode="00" disassyCodeVariant="A"</pre>
 infoCode="150" infoCodeVariant="A" itemLocationCode="A"
 modelIdentCode="J4" subSubSvstemCode="0" subSvstemCode="4"
 systemCode="01" systemDiffCode="A"/>
</dmRefIdent>
H<dmRefAddressItems>
cdmTitle><techName>Requirements after maintenance</techName>
 <infoName>Post-operation</infoName>
-</dmTitle>
</dmRefAddressItems>
</dmRef>
-</regCondDm>
</regCondGroup>
</closeRomts>
```

ANALYSIS PHASE - <FIGURE>

- In issue 2.0 it was possible to use <figure> almost anywhere in the DTD
- In later issues <figure> cannot be placed between steps in nested steps
- Difficult to find a consistent converting rule

Issue 2.0

```
<step4><para>Text</para>
</step4>

figure id="fig006">
<title>Title</title>
<graphic boardno="ICN-J3-A-032100-S-S3627-02376-A-01-1"
id="gra006"></graphic>

<legend>

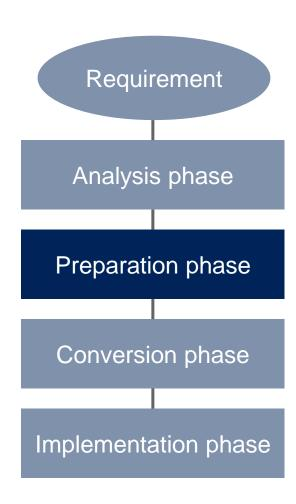
<legend>
</deflist>
<term>1</term><def>Text</def>
</def>
</deflist>
</
```

Issue 4.0.1

```
proceduralStep>
 <para>Text</para>
<title>Title</title>
 <graphic id="gra006" infoEntityIdent=</pre>
 "ICN-J3-A-032100-S-S3627-02376-A-01-1"></graphic>
H<definitionList>
<definitionListItem>
 <listItemTerm>1</listItemTerm>
-</listItemDefinition>
-</definitionListItem>
AdefinitionListItem>
 <listItemTerm>2</listItemTerm>
-</listItemDefinition>
-</definitionListItem>
</definitionList>
</legend>
</figure>
 </proceduralStep>
```

PREPARATION PHASE

- Saab decided to convert the publications for Gripen C/D to issue 4.0.1
- Saab build an analyzing engine for analyzing XML structures called S1000D Toolkit
- Decided new structure when needed
- It was good to use the mapping excel sheet provided by S1000D (S1000D-EPWG-2009-002-001-00)
- Saab created conversion script in Perl
- Created conversion plan for DM and PM



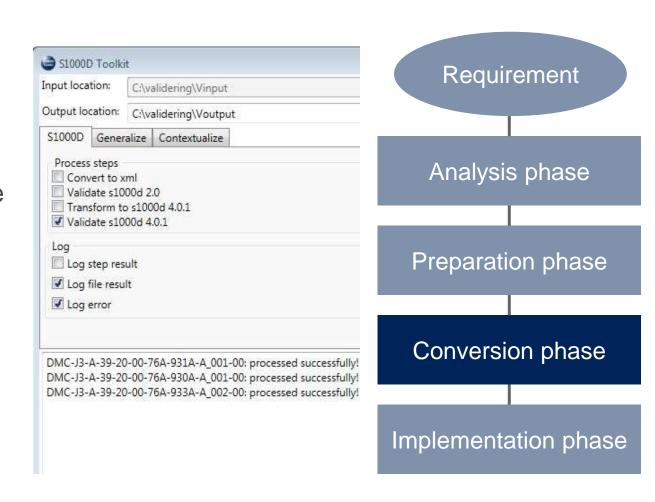
PREPARATION PHASE - ANALYZING ENGINE

- S1000D Toolkit finds patterns in element structures
- Generalize element content and attribute values
- Big help to initially create conversion scripts
- Ongoing development of scripts where an iterative process
- S1000D Toolkit can be used for other XML conversions and other projects

	S1000D Toolkit					
	Input location	C:\l	C:\Users\haksun\Desktop\Output			
	Output location	on: C:\U	C:\Users\haksun\Desktop\Output			
	S1000D Ge	neralize	Contextualize			
	Expression:	//gener	enericPartDataGroup			
	Only show	Only show unique contexts				
	✓ Show snippets					
	<genericpart <="" <genericpare="" <genericpart="" genericpare="" genericpare<="" th=""><th colspan="5">/dmodule/content/illustratedPartsCatalog/catalogSeqNumber/itemSec <genericpartdatagroup> <genericpartdata genericpartdataname="Description"> <genericpartdatavalue>TEXT</genericpartdatavalue> </genericpartdata> <genericpartdata genericpartdataname="STD"> <genericpartdata genericpartdataname="STD"> <genericpartdatavalue>TEXT</genericpartdatavalue> </genericpartdata> </genericpartdata></genericpartdatagroup></th></genericpart>	/dmodule/content/illustratedPartsCatalog/catalogSeqNumber/itemSec <genericpartdatagroup> <genericpartdata genericpartdataname="Description"> <genericpartdatavalue>TEXT</genericpartdatavalue> </genericpartdata> <genericpartdata genericpartdataname="STD"> <genericpartdata genericpartdataname="STD"> <genericpartdatavalue>TEXT</genericpartdatavalue> </genericpartdata> </genericpartdata></genericpartdatagroup>				
	/dmodule/content/illustratedPartsCatalog/catalogSeqNumber/item <genericpartdatagroup> <genericpartdata genericpartdataname="Description"> <genericpartdatavalue>TEXT</genericpartdatavalue> </genericpartdata> <genericpartdata genericpartdataname="STD"> <genericpartdatavalue>TEXT</genericpartdatavalue></genericpartdata></genericpartdatagroup>					

CONVERSION PHASE

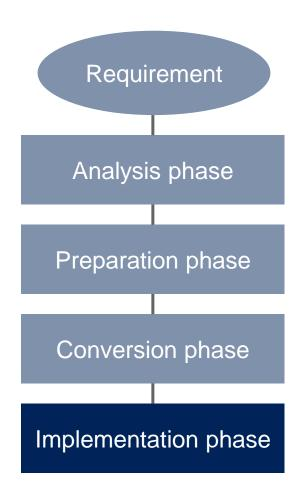
- The script also made improvements to the DMs
- Some corrections were also made manually
- S1000D Toolkit was also used to validate DM
- Quality assurance was also made by the people responsible for each publication





IMPLEMENTATION PHASE


- The converted DMs were gradually, publication by publication, imported into production in the new 4.0.1 CSDB
- All DMs needed to be converted before next delivery
- The privileges in the old CSDB were set to "Read only" after completed conversion





CHALLENGES


- Issue 2.0 is an immature issue of S1000D
- Agreement within the organization and with customers regarding new structures
- Acceptance from other projects that share the same CSDB
- What DMs and PMs to convert
- Coordinate release plan with scheduled deliveries





LESSONS LEARNED

- Thorough analysis and test of data for each DTD/schema for each customer and project is VERY important
- It is important to have good documentation of all customization and deviations from S1000D
- It is good to use an analyzing engine
- It is good to have cohesive publication strategy
- Issue 4.0.1 gives more controlled and consistent technical information
- It is never a one-to-one conversion
- It is important for the organization to accept and understand
- It was more time consuming than expected





THANK YOU FOR YOUR ATTENTION!

ANY QUESTIONS?

